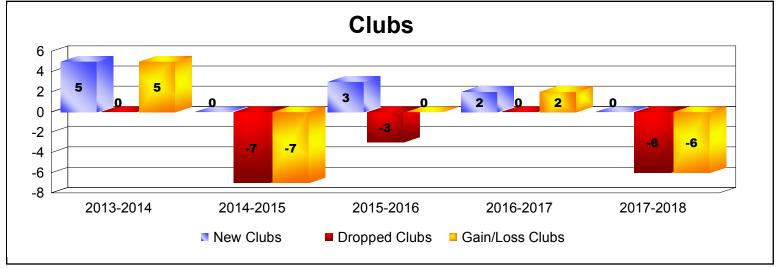
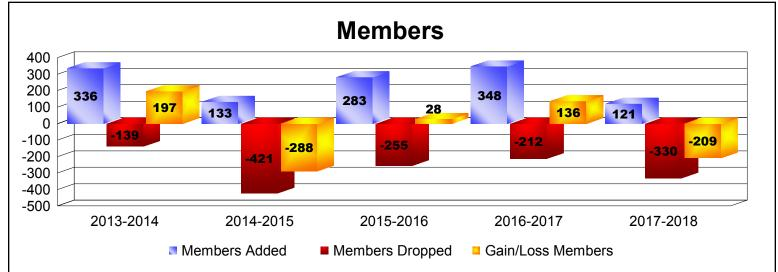
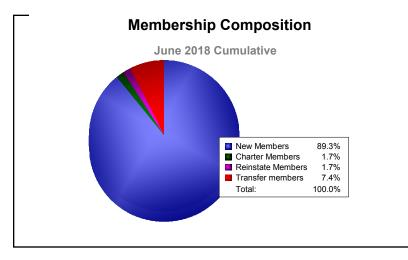
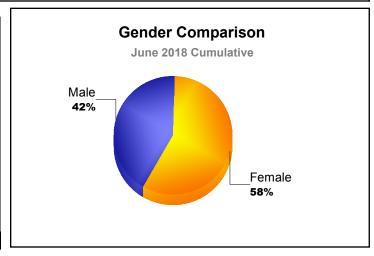
District LA 3 As of June 2018 Cumulative

Year	New Clubs	Dropped Clubs	Gain/ Loss Clubs	New Members	Charter Members	Reinstate Members	Transfer Members	Total Member Added	Total Members Dropped	Gain/ Loss Members
2013-2014	5	0	5	221	111	1	3	336	-139	197
2014-2015	0	-7	-7	115	5	8	5	133	-421	-288
2015-2016	3	-3	0	182	83	13	5	283	-255	28
2016-2017	2	0	2	225	70	50	3	348	-212	136
2017-2018	0	-6	-6	108	2	2	9	121	-330	-209
Average	2	-3	-1	170	54	15	5	244	-271	-27









MBR0065 Page 1 of 1 8/27/2018 9:21:49AM